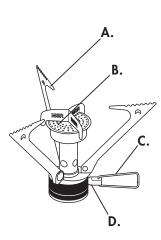
INSTRUCTION MANUAL

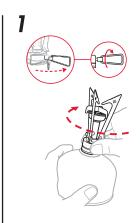


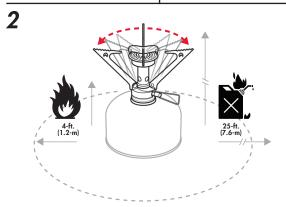
MOUNTAIN SAFETY RESEARCH®

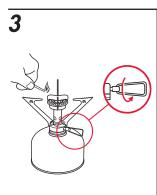
POCKETROCKET™ STOVE

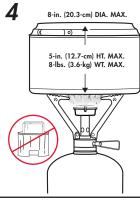
Retain these instructions for future reference.

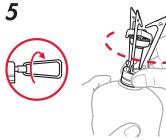


















AGA 6088 G 8.65 MJ/h.

minal Heat Input Rate: 3.9 kW 280 g/h

NOTE: Nominal Heat Input Rate varies depending on test procedures of the particular standards agency.

Stove Orifice Size: 0.34 mm



Cascade Designs, Inc. 4000 First Avenue South,

Seattle, WA 98134 USA Cascade Designs, Inc., USA - 1-800-531-9531 or 206-505-9500 Cascade Designs, Ltd., Ireland - (+353) 21-4621400 www.msrgear.com | info@cascadedesigns.com

A DANGER



FOR OUTDOOR USE ONLY

CARBON MONOXIDE HAZARD This stove can produce carbon monoxide, which has no odor.

Using it in an enclosed space can kill you. Never use this stove in an enclosed space such as a camper, tent, vestible, car, or home.

FIRE OR EXPLOSION HAZARD

If you smell gas:

- 1. Do not attempt to light appliance.
- 2. Extinguish any open flame.
- 3. Disconnect from fuel supply.
- 4. Evacuate immediately.
- 5. Allow gas to dissipate 5 minutes before relighting the apppliance.

Failure to follow these instructions could result in fire or explosion, which could cause property damage, personal injury or death.

FOR YOUR SAFETY

Do not store or use gasoline or other flammable vapors and liquids in the vicinity of this or any other appliance.







CARBON MONOXIDE, FIRE, **EXPLOSION HAZARD**

There are serious hazards associated with using this stove and fuel. Accidental fire, explosion, and misuse can cause death, inter the serious inductus socious with using his solve fain tree. Aucusenia mile, explosion, and interest can case serious burns, and property damage. You are responsible for your own safety and the safety of those in your group. Please use good judgment and read these instructions for use carefully. Familiarize yourself with the stove before connecting it to its gas container. Keep these instructions for future reference.

This stove is a lightweight, compact device made for OUTDOOR USE ONLY to bail water or cook food. Never use it for any off purpose. Cooking outdoors is more hazardous than cooking as you normally would at home. Please consult with your lo outdoor retailer to learn more about cooking outdoors. Seek qualified instruction before you venture outdoors.

This stove uses a liquid pressurized gas (LPG) container that is highly flammable and explosive. This stove shall only be used with an 80% isobutane / 20% propone gas contridge certified to EN 417. It may be hazardous to attempt to fit other types of gas containers. Follow this safety information:

- Check that the seals between the stove and the gas container are in place and in good condition before connecting the stove to the cylinder. Do not use this stove if it has damaged or worn seals.
- Listen and smell for leaking gas. Leaking gas is a serious hazard. LPG is invisible and odorless, and strong odorant additives can fade over time. Leaks are not always detectable by smell. Do not use this stove if it is leaking, damaged, or does
- Check that the stove and fuel container connection is secure and fight. If the connection does not look or feel secure, or if you hear or smell leaking gas and cannot stop the flow of gas, do not use stove or fuel container. Move it to a well-ventilated area away from any ignition source to locate and stop the leak.
- Check for leaks using soapy water. Do not try to detect leaks using a flame
- Never use fuel containers larger than 8 ources (227 grams) or more than 4 inches (10 centimeters) in height without an MSR Universal Canister Stand, because oversized containers decrease stove stability. Never use fuel containers larger than 16 ounces (450 grams).
- Keep stove and fuel container away from other heat sources. Never use any kind of windscreen. If you expose the fuel
 container to high heat, it will explode or leak and you can be killed or seriously burned.
- \bullet Follow all warnings on fuel container regarding use and storage.
- Do not store or use gasoline or other liquids with flammable vapors in the vicinity of this or any other stove.
- . Do not disassemble stove beyond what is described in these instructions. DO NOT MODIFY THIS STOVE. Disassembly or modification of stove in any manner not consistent with these instructions voids warranty and can result in an unsafe situation where fire, burns, severe injury or death can occur.
- Do not use stove if parts are missing or broken, or with replacement parts not specific to your stove model. Use of stove with
 missing or broken parts, or with replacement parts not specific to your stove model, can result in an unsafe situation where
 fire, burns, severe injury or death can occur.

Cascade Designs, Inc. warrants the use of appropriately-sized MSR® brand cookware only—use of cookware other than MSR® brand cookware is at user's own risk and discretion.

POCKETROCKET™ INSTRUCTIONS

STOVE PARTS:

A. Pot Supports

C. Flame Adjuster D. Flame Adjuster Valve

1. CONNECT STOVE AND CANISTER 1. Unfold Flame Adjuster (C). 2. Close Flame Adjuster Valve (D). 3. Finger-tighten stove onto the top of the canister until connection is secure.

WARNING Never overtighten fuel conister to stove. Overtightening can damage stove or canister and cause fuel to leak. Leaking fuel can cause fire, burns, severe injury or death. The conister must be constructed and marked in accordance with the EN 417.

Use extreme coution when using stove in temperatures below freezing. In freezing temperatures O-tings can stiffen and leak fuel. Always check for fuel leaks before and after lighting stove. Use of a leaking stove can cause fire, burns, severe injury or death. Keep children far away from stove and fuel — Cascade Designs, Inc. recommends no less than 10 feet (3+ meters). Never leave a burning or hot stove unattended. An unattended stove can lead to fire or a situation where children, pets, or the unwary can be burned, injured, or killed.

2. SET UP STOVE 1. Clear cooking area of combustible materials and flammable liquids or vapors. 2. Place stove assembly on a solid, stable, even surface to ensure stability. 3. Open Pot Supports (A).

⚠ WARNING Keep combustibles at least 4 feet (1.2 meters) away from the top and sides of a burning stove, or a stove that you are in the process of lighting. Keep flammable liquids and vapors at least 25 feet (7.6 meters) away from the top and sides of a burning stove, or a stove that you are in the process of lighting. This stove can ignite combustible materials, flammable liquids and vapors and treate a situation where fire, burns, severe injury or death can result.

Never attempt lighting stove if Flame Adjuster Valve is left open. If Flame Adjuster Valve is left open, close it immediately and thoroughly ventilate area before lighting stove. Failure to ventilate area can result in an explosion that can cause fire, burns,

3. TURN STOVE ON 1. Hold a lit match over the edge of the Burner Head (B). 2. Open Flame Adjuster Valve (D) (¾ turn) to release and ignite fuel. 3. Turn Flame Adjuster Valve to desired flame setting. Proper flame will appear blue.

WARNING Never place your head or body above the stove while lighting or cooking. Because stove maintains an open flame, placement of head or body above stove is an unsafe practice that can cause fire, burns, severe injury or death.

4. USE STOVE TO COOK 1. Add food or liquid to cookware. 2. Place cookware onto the center of the stove. 3. Turn Flame Adjuster Valve (D) to adjust heat.

WARNING Never move a burning or hot stove. Always extinguish stove and cool for at least 5 minutes before moving. Moving a burning or hot stove can cause fire, burns, severe injury or death. Never use cookware with a diameter greater than 8 inches (20.3 centimeters). Never place and operate two or more stoves together. Never operate stove with empty or dry cookware. Never use a reflector or diffuser. Use of stove in any of the preceding manners can result in the fuel canister exploding and causing fire, burns, severe injury or death. Never use cookware of any size that is ill-suited or inappropriate for use with stove or stove pot supports (e.g., cookware with a convex or concave bottom, some enameled cookware, etc.). Use of stove with ill-suited and/or inappropriate cookware can enameled cookware and/or cookware instability and a situation where hot cookware and/or cookware contents can spill and cause fire, burns, severe injury or death.

5. TURN STOVE OFF 1. Close Flame Adjuster Valve (D) when cooking is done. 2. After flames are out, wait 5 minutes for stove to cool. 3. Move stove assembly away from any ignition sources and unscrew canister. A small amount of gas may escape when unscrewing stove.

4. Fold Flame Adjuster (C) and Close Pot Supports (A). Rotate each Pot Support clockwise. Press each Pot Support toward stove body. NOTE: If canister is completely empty of fuel, follow proper disposal requirements in your local grea

WARNING Always disconnect stove from conister before storing it. Failure to disconnect stove from conister before storing may cause fuel to leak and cause fire, burns, severe injury or death. Always store fuel conisters in a well-ventilated location away from any possible heat or ignition source, such as water heaters, stoves, pilot lights or furnaces, or where temperatures exceed 120 F (49 C). Storing fuel canisters near any heat or ignition source, or where temperatures exceed 120 F (49 C), can result in the canister exploding and causing fire, burns, severe injury or death.

Limited Warranty details at msrgear.com/warranty For Troubleshooting Solutions, visit: msrgear.com/pocket-rocket-stove